

# **Removal of Water Emerging Contaminants Using Nanostructured Titania Photocatalysts in Advanced Oxidation and Reduction Reactions**

# Falaras P.<sup>1,\*</sup>, Romanos G.Em.<sup>1</sup>, Likodimos, V.<sup>2</sup> And Kontos A.G.<sup>1</sup>

<sup>1</sup>Institute of Nanoscience and Nanotechnology, NCSR Demokritos, 15310 Agia Paraskevi Attikis, Athens, Greece

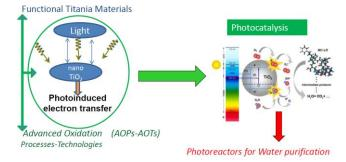
<sup>2</sup>Section of Solid State Physics, Department of Physics, National and Kapodistrian University of Athens, Panepistimiopolis, 15 784, Greece

\*corresponding author:

e-mail: p.falaras@inn.demokritos.gr

#### Abstract

Advanced nanostructures of titanium dioxide are investigated nanotechnological intensively in applications for environmental protection. The latest developments in the field pay special attention to innovative and highly performing titania nanomaterials with original functionalities and tailored properties (visible light activated photocatalysts-VLA), the elucidation of the corresponding mechanisms (interaction of light with matter at the nanoscale and resulting photoinduced electron transfer reactions) as well as the design and fabrication of devices (photocatalytic reactors) for efficient removal of emerging contaminants from water (Fig.1).

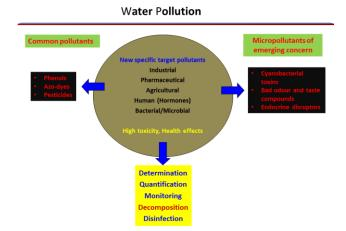


**Figure 1**. Holistic approach combining nanostructured titania materials, advanced oxidation processes and photocatalytic reactors for water purification.

**Keywords:** Titania photocatalysis; emerging water contaminants; advanced oxidation and reduction reactions.

#### 1. Introduction

Water reservoirs are seriously affected by hazardous pollutants of emerging concern including industrial and pharmaceutical compounds, toxins, hormones (endocrine disruptors), and pathogenic microorganisms (Fig. 2). There is a need for coordinated research aiming at pollutants detection, assessment, and abatement (Likodimos *et al.*, 2010). In this direction, besides the development of novel analytical techniques targeting to identify/determine traces of new extremely harmful contaminants (Han *et al.*, 2013), the implementation of innovative approaches for their elimination is one of the higher scientific/technological challenges/priorities for the protection of the environment (Moustakas *et al.*, 2013). TiO<sub>2</sub> photocatalysis is a powerful advanced oxidation process/technology (AOP-AOT) able to oxidize virtually all organic contaminants via reactive oxygen species (ROS), while at the same time producing no harmful end products.

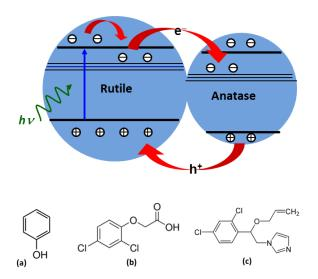


**Figure 2.** Emerging water contaminants efficiently decomposed using TiO2 photocatalytic treatment.

Commercial TiO<sub>2</sub> (Aeroxide  $\mathbb{R}$ P25-Evonik) is one of the best performing photocatalysts under UV light. It is believed that the coexistence of both anatase and rutile structural modifications is at the origin of this particular behavior however, the underlying mechanism needs further investigation. One important issue concerns the need to develop novel materials disposing higher photocatalytic activity than that of the P25 benchmark photocatalyst. In a positive scenario, it is necessary to optimize the preparation conditions and proceed to a detailed characterization of the materials, in order to establish the relationship between their physicochemical properties and their photocatalytic performance.

## 2. Results and Discussion

Recently, a series of highly performing nanocrystalline TiO<sub>2</sub> photocatalysts were prepared by the sol-gel method (Likodimos et al., 2016). The evolution of their structure and microstructure as a function of the temperature was investigated. Calcination at 1023 K resulted in the formation of an anatase/rutile mixed phase TiO<sub>2</sub> nanomaterial with optimal photocatalytic performance, exceeding that of P25 over a wide range of organic water pollutants including phenol, 2,4-dichlorophenoxyacetic acid and imazalil, in the pH range between 3 and 7. This highly efficient photocatalyst comprised anatase nanocrystals essentially "free" from lattice deformation and microstrains, as well as larger, yet strained, rutile nanocrystals compared to those of P25, for which an additional electron trapping lattice site was identified. Electron transfer from the rutile to the anatase lattice trap states was confirmed under visible light, Fig. 3.



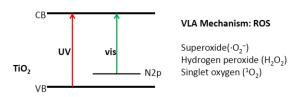
**Figure 3.** Photoinduced charge transfer mechanism between rutile and anatase nanocrystals justifying the optimal photocatalytic performance of mixed-phase  $TiO_2$  nanomaterials for the decomposition of organic water pollutants: phenol (a); 2,4-dichlorophenoxyacetic acid (b); and imazalil (c).

The favorable combination of high crystal quality anatase nanocrystals with strong interfacial coupling permits efficient rutile-to-anatase electron transfer. This favorable situation is expected to reduce electron-hole recombination and boost the photocatalytic activity of the sol-gel mixed phase material in comparison with the P25 photocatalyst. It has been thus demonstrated that improvement of the anatase nanoparticle crystal quality even at the expense of surface area and interfacial coupling to rutile nanoparticles are key to the design and engineering of mixed phase titania for solar light photocatalytic applications.

Table 1. Optical properties of TiO<sub>2</sub> polymorphs.

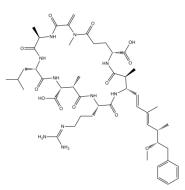
TiO <sub>2</sub>	Anatase	Rutile	Brookite
Energy gap (eV)	3.2	3.0	3.1
Wavelength (nm)	387	413	400

Titanium dioxide is a wide-gap semiconductor and its optical properties strongly depend on its structural modification (anatase, rutile, brookite). The material energy gap is between 3.0 and 3.2 eV (Table 1), thus limiting the photocatalytic activity in the UV range, which represents only 4-5% of the solar irradiation reaching the earth. One of the most significant scientific advances to date has been the development of visible light activated (VLA) TiO<sub>2</sub> photocatalytic materials (Pastrana-Martinez et al., 2013). Different strategies to modify TiO<sub>2</sub> for the utilization of visible light in photocatalytic water treatment have been developed, including non-metal and/or metal doping. dve sensitization, coupling semiconductors, etc (Pelaez et al., 2012). Many efforts have also been focused on the investigation of the photocatalytic mechanisms (Banerjee S. et al., 2014) and the determination of the active species (Fig.4).



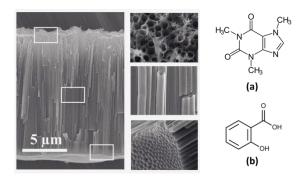
**Figure 4**. Possible photocatalysis mechanisms on visible light activated (VLA) titania materials.

Thus, the degradation of Microsystin-LR (MC-LR) cyanotoxin (very harmful hepatotoxin, Fig.5) was studied using titania doped with nitrogen and fluorine (NF-TiO<sub>2</sub>) irradiated with visible light (Pelaez *et al.*, 2016). Using selected radical scavengers the role of different reactive oxygen species (ROS) was elucidated.




**Figure 5**. Molecular structure of Microsystin-LR cyanotoxin (heptapeptide) decomposed using visible light in the presence of NF-TiO<sub>2</sub> photocatalyst.

It has been proved that under visible light, the formation and reactivity of ROS depend on solution pH and that the hydroxyl radicals (•OH) are not crucial in VLA NF-  $TiO_2$  photocatalysis. In addition it was conformed that the VLA mechanism involves reduction of molecular oxygen by photo-generated electrons. The photocatalytic performance of titania and related applications are influenced by the morphology and the possibility to immobilize the photocatalyst in the form of a thin film on a functional substrate, thus avoiding costly post filtration/separation steps usually encountered with slurries.




**Figure 6.** Self-organized  $TiO_2$  nanotubes (left) developed following anodization of a Ti foil in ethylene glycol containing NH<sub>4</sub>F. Fine tune of the anodization conditions permits the optimization of the photocatalytic properties against caffeine (a) and salicylic acid (b) photodegradation, via efficient control of tubes morphology, length, diameter, and wall thickness.

In this direction, self-organized, well aligned and vertically oriented arrays of TiO<sub>2</sub> nanotubes (TNTs) were developed on flexible titanium foils by anodic oxidation in corrosive media (Fig. 6). Their photocatalytic properties were evaluated with degradation of two important emerging pollutants frequently present in wastewaters, caffeine (psychostimulant) and salicylic acid (anti-inflammatoryanalgesic) (Arfanis et al., 2017). It was confirmed that the materials morphology strongly affects their efficiency, which is taken into account in the design of photocatalytic reactors combining catalyst immobilization with increased mechanical stability. The anodization of metallic titanium is not the only method to immobilize the photocatalysts. Despite metals, titania deposition can be performed under controlled conditions on numerous different substrates such as glasses and ceramics (including composite ultrafiltration and nanofiltration membranes). Thus recently, а photocatalytic membrane reactor for efficient water purification was fabricated and optimized (Falaras et al., 2012). The reactor is based on innovative nanostructured titania photocatalysts combined with ceramic membranes (Fig. 7) and focuses on the photodegradation of contaminants during the filtration process, permitting efficient and low cost water quality improvement under normal solar light conditions, with high efficiency and low cost (Athanasekou et al., 2015).



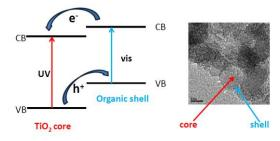
**Figure 7**. (a)  $\gamma$ -alumina ultrafiltration tubular membrane used as substrate to deposit the photocatalysts (conventional or VLA). Nominal Pore size 5nm, length of 15cm, ID and OD of 7 and 10mm with the ultrafiltration layer (1.5µm in thickness) located on the internal side; (b) The membrane incorporated in the reactor core; (c) Three-channel water flux. Illumination and pollutant decomposition is possible on both external and internal surfaces.

The device is able to decompose a great variety of hazardous pollutants of emerging concern including industrial and pharmaceutical compounds, toxins, pathogenic microorganisms hormones and (Papageorgiou et al., 2012). Energy autonomy is possible by using optical fibers that replaced the expensive UV lamps. The up scaled device is able to exploit the solar radiation and manage large water treatment capacity by using a number of multichannel membranes. Following a fluid mechanic approach, the pressure along the membranes was determined, and a computational code was developed that calculates the requested pressure drop in relation to water volumetric flow and system geometry. The obtained results are consistent with final upscale goal aiming at implementing future demonstration of such technology for the treatment of 50 cubic meters of contaminated water per day (Athanasiou et al., 2016). Moreover, the hybrid photocatalysis-filtration technology can be further adapted to develop an autonomous solution for water treatment/saving/ recycling in remote areas. The proposed device will be able to make possible its power supply via a "solar PVs-batteries-smart grid inverters" system and its irradiation via LED lighting & solar light. In fact, solar/LEDs irradiation system and optic fibbers will be accommodated inside the membrane monolith channels and inside the immersion-quartz sleeves. The unit will have the ability to eliminate a mixture of organic matter, suspended solids, bacteria and common chemicals occurring in grey water from hotel usage. These include: surfactants, detergents, bleaches, dyes, fragrances, flavorings, preservatives, pesticides, pharmaceuticals, personal care products, small quantities of fats and oils, organic solvents like acetone, alcohol, petroleum products, bacteria (e.g. Fecal coliform, E. coli, Streptococcus and Staphylococcus) and pathogenic organisms (viruses and protozoa). In addition to AOPs-AOTS, TiO<sub>2</sub> photocatalysis can be also considered as an advanced reduction process-technology (ARP-ART), presenting significant applications in light-driven photocatalytic reduction reactions.



**Figure 8**. Copper decorated titania–alginate beads (0.5 mm in diameter) used as efficient photocatalysts in Cr(VI) reduction.

Indeed, titania-alginate polymer hybrids decorated with copper (Cu) and copper oxide (Cu<sub>2</sub>O) nanoparticles (TiO<sub>2</sub>/SA/Cu/Cu<sub>2</sub>O) were developed (Athanasekou et al., 2017). The novel hybrid titania materials (beads, Fig. 8) successfully promoted the photocatalytic reduction of Cr (VI) into Cr (III) under irradiation with UV/Vis light, overcoming the disadvantage of pure TiO<sub>2</sub> that requires acidic aqueous solutions for the photocatalytic decomposition of chromium hexavalent (carcinogen).The concept of advanced reduction processes-technologies (ARPs-ARTs) can be expanded to green procedures mimicking natural photosynthesis. In fact, innovative VLA inorganic / organic core - shell TiO<sub>2</sub> photocatalysts (m-TiO<sub>2</sub>) synthesized using a modified sol-gel procedure (Fig. 9), besides their wellestablished activity for pollutants photocatalytic decomposition, were recently tested for their efficiency and selectivity towards CO<sub>2</sub> conversion environment (Moustakas et al., 2013).



**Figure 9.** TEM image of VLA core-shell titania photocatalyst (right); corresponding charge transfer mechanism under light excitation (left).

The first results have confirmed that the core-shell titania materials are exceptionally efficient in the photocatalytic conversion of  $CO_2$  to  $CH_4$  under high-purity conditions.

# 3. Conclusions

Advanced titania photocatalysts with new morphologies and visible light activation have been prepared. The corresponding mechanisms were elucidated. The novel photocatalysts are highly efficient in visible light induced photocatalytic degradation of liquid (and air pollutants). Titania photocatalysts combined with modified ultra/nano filtration membranes were used in the construction of a photocatalytic laboratory-scale reactor. The reactor modeling and design up-scale was completed. TiO<sub>2</sub> NTs were successfully used in photocalytic degradation of caffeine and salicylic acid. Photocatalytic reduction of Cr(VI) to Cr(III) (the latter

being at least 100 times less toxic than the former) was achieved using Cu/Cu<sub>2</sub>O nanoparticles decorating TiO<sub>2</sub>alginate beads. VLA core-shell titania (m-TiO<sub>2</sub>) shows significant activity in the photocatalytic CO<sub>2</sub> reduction mainly towards methane formation. We continue to work on all three stages (materials, physicochemical processes, reactors) in order to improve efficiencies and reduce cost of photocatalytic conversion applications. The above results significantly contribute to the development of a novel and efficient water cleaning technology exploiting solar energy and nano-engineered titania photocatalysts in combination with nanofiltration membranes for the destruction of extremely hazardous toxins and pollutants. Such innovations open new perspectives in the field, establishing TiO<sub>2</sub> photocatalysis as a very promising Advanced Oxidation and Reduction Process/Technology (AOP-ARP/AOT-ART). The investigation of these photoinduced redox reactions opens new roads and high perspectives in the field of nanotechnology driven solar energy research. New dynamic applications are considered, including photofuel cells using pollutants as sacrificial agents, photoelectrochemical solar cells for self-driven water splitting (hydrogen production) and gas phase photocatalytic reactors for CO<sub>2</sub> conversion to useful chemicals (e.g. hydrocarbons).

### Acknowledgements

The authors thank Prof. D.D. Dionysiou, Dr. C. Athanasekou, N.G. Moustakas, M.K. Arfanis and D. Athanasiou for their help and collaboration. P. Falaras acknowledges funding of this work by Prince Sultan Bin Abdulaziz International Prize for Water (PSIPW)-Alternative Water Resources Prize 2014.

#### References

- Arfanis M.K., Adamou P., Moustakas N.G., Triantis T.M., Kontos A.G. and Falaras P. (2017), Photocatalytic degradation of salicylic acid and caffeine emerging contaminants using titania nanotubes", *Chemical Engineering Journal*, **310**, 525–536.
- Athanasekou C., Moustakas N.G., Morales-Torres S., Pastrana-Martínez L.M., Figueiredo J.L., Faria J.L., Silva A.M.T., Dona-Rodriguez J.M., Romanos G. Em. and Falaras P. (2015), Ceramic photocatalytic membranes for water filtration under UV and visible light", *Applied Catalysis B: Environmental*, **178**, 12–19.
- Athanasekou C., Romanos G. Em., Papageorgiou S.K., Manolis G., Katsaros F. and Falaras P. (2017), Photocatalytic Degradation of Hexavalent Chromium Emerging Contaminant via Advanced Titanium Dioxide Nanostructures, *Chemical Engineering Journal*, 10.1016/j.cej.2016.06.033.
- Athanasiou D.A., Romanos G.Em. and Falaras P. (2016), Design and optimization of a photocatalytic reactor for water purification combining optical fiber and membrane technologies, *Chemical Engineering Journal*, **305**, 92–103.
- Banerjee S., Pillai S., Falaras P., O'Shea K., Byrne J., Dionysiou D.D. (2014), New Insights into the Mechanism of Visible Light Photocatalysis, *The Journal of Physical Chemistry Letters*, 5, 2543-2554.

- Falaras P., Romanos G., and Aloupogiannis P. (2012) Photocatalytic purification device, European Patent, EP2409954.
- Han C., Doepke A., Cho W., Likodimos V., de la Cruz A.A., Back T., Heineman W.R., Halsall H.B, Shanov V.N., Schulz M.J., Falaras P., and Dionysiou D.D. (2013), Multi-Walled Carbon Nanotube-based Biosensor for Monitoring Microcystin-LR in Sources of Drinking Water Supplies, *Advanced Functional Materials*, 23, 1807-1816.
- Likodimos V., Chrysi A., Calamiotou M., Fernández-Rodríguez C., Doña-Rodríguez J.M., Dionysiou D.D. and Falaras P. (2016), Microstructure and charge trapping assessment in highly reactive mixed phase TiO<sub>2</sub> photocatalysts, *Applied Catalysis B: Environmental* **192**, 242–252.
- Likodimos V., Dionysiou D.D. and Falaras P. (2010), CLEAN WATER: Water detoxification using innovative photocatalysts, *Reviews in Environmental Science and Bio/Technology*: 9, 87-94.
- Moustakas N.G., Kontos A.G., Likodimos V., Katsaros F., Boukos N., Tsoutsou D., Dimoulas A., Romanos G.Em., Dionysiou D.D. and Falaras P. (2013), Inorganic-organic core-shell titania nanoparticles for efficient visible light activated photocatalysis, *Applied Catalysis B: Environmental*, **130–131**, 14–24.
- Papageorgiou S.K., Katsaros F.K., Favvas E.P., Romanos G.Em., Athanasekou C.P., Beltsios K.G., Tzialla O.I. and Falaras P. (2012), Alginate fibers as photocatalyst immobilizing agents applied in hybrid photocatalytic/ultrafiltration water treatment processes, *Water Research*, 46, 1858-1872.
- Pastrana-Martínez L.M., Morales-Torres S., Kontos A.G., Moustakas N.G., Faria J.L., Dona-Rodriguez J.M., Falaras P and Silva A.M.T. (2013), TiO<sub>2</sub>, surface modified TiO<sub>2</sub> and graphene oxide-TiO<sub>2</sub> photocatalysts for degradation of water pollutants under near-UV/Vis and visible light, *Chemical Engineering Journal*, **224**, 17–23.
- Pelaez M., Falaras P., Likodimos V., O'Shea K., de la Cruz A.A., Dunlop P.S.M., Byrne J.A. and Dionysiou D.D. 2016), Use of Selected Scavengers for the Determination of NF-TiO<sub>2</sub> Reactive Oxygen Species during the Degradation of Microcystin-LR under Visible Light Irradiation, *Journal of Molecular Catalysis A: Chemical*, 425, 183–189.
- Pelaez M., Nolan N., Pillai S.C., Seery M., Falaras P., Kontos A.G., Dunlop P.S.M., J. Anthony Byrne, Kevin O'shea, Entezari M.H., and Dionysiou, D.D. (2012), A review on the visible light active titanium dioxide photocatalysts for environmental applications, *Applied Catalysis B: Environmental*, **125**, 331–349.